PROJECT REPORT

Of

ROOFTOP FARMING BUSINESS

PURPOSE OF THE DOCUMENT

This particular pre-feasibility is regarding Rooftop Farming business.

The objective of the pre-feasibility report is primarily to facilitate potential entrepreneurs in project identification for investment and in order to serve his objective; the document covers various aspects of the project concept development, start-up, marketing, finance and management.

[We can modify the project capacity and project cost as per your requirement. We can also prepare project report on any subject as per your requirement.]



<u>Lucknow Office</u>: Sidhivinayak Building , 27/1/B, Gokhlley Marg, Lucknow-226001

<u>Delhi Office</u> : Multi Disciplinary Training Centre, Gandhi Darshan Rajghat, New Delhi 110002

Email : info@udyami.org.in Contact : +91 7526000333, 444, 555

Portable Farming System:

It is a simple "do it yourself" farming system that can be directly placed on the rooftop/kitchen garden/empty plot/farmhouse to grow fresh organic vegetables.



Advantages of Portable Farming System

PORTABLE SYSTEM

Containers are UV-protected, leak-proof and foldable. The frame has a CKD design that can be easily

op:	¥	¥	¥	¥	*
4	4	3	R	3	3
5	×	×	R	×	R
Se .	¥	¥	×	×	¥
32	×	×	¥	Se .	R
32	×	æ	×	Y	\$

assembled and dissembled.

HIGH PLANT DENSITY

Optimal Row*Row and Plant*Plant distance ensures good growth of plants in a limited space.




UNIQUE ORGANIC MEDIUM

Consists of a substrate that ensures porosity, neutral pH and optimal moisture in the root zone.



SUB-SURFACE DRAINAGE SYSTEM

Ensures the drainage of every single drop of extra water from the system.



INLINE IRRIGATION SYSTEM

Has in-built filters to ensure that the drip lines don't get clogged for a long time and also has inline

drippers that do not get chocked easily because of scaling.

It consists of the following unique components:

- Organic soil-less medium
- UV-Protected and leak proof HDPE container
- AModular MS frame
- A Green net that allows 50% sunlight to go through
- An In line drip irrigation system
- A sub surface drainage system



Green Walls:

Green walls (also known as plant walls, living walls or vertical gardens) have become a rising new trend of built environments in recent years. Incorporating living nature into urban environments not only looks much more inviting, but also has a number of other benefits and purposes.

Green walls are vertical structures that have different types of plants or other greenery attached to them. The greenery is often planted in a growth medium consisting of soil, stone, or water. Because the walls have living plants in them, they usually feature built-in irrigation systems.



Technical Aspect:

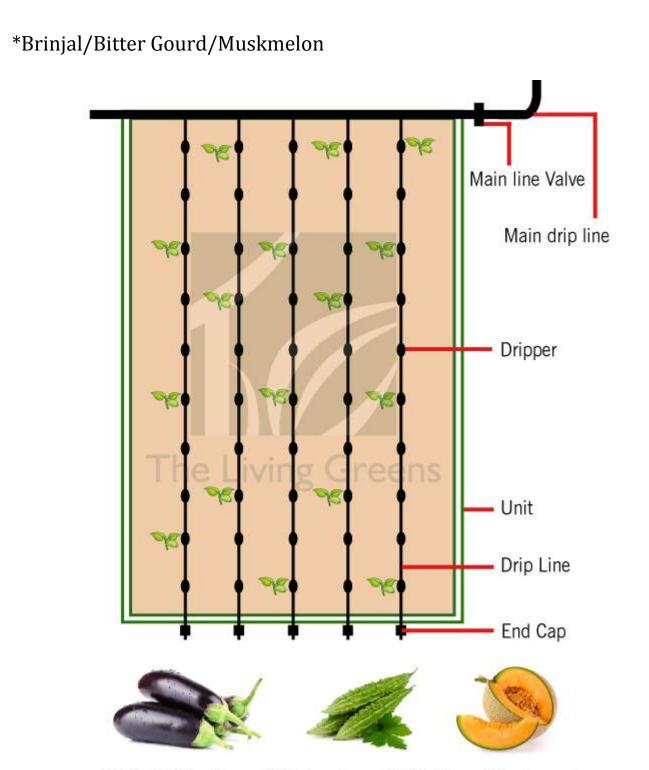
Portable rooftop farming system helps in increasing the number of plants/unit area. It helps to grow the crops like Lettuce,Brocolli, Cabbage,Cauliflower,Tomato,Brinjal etc.

Vegetable Sowing Technical Specification Crop wise:

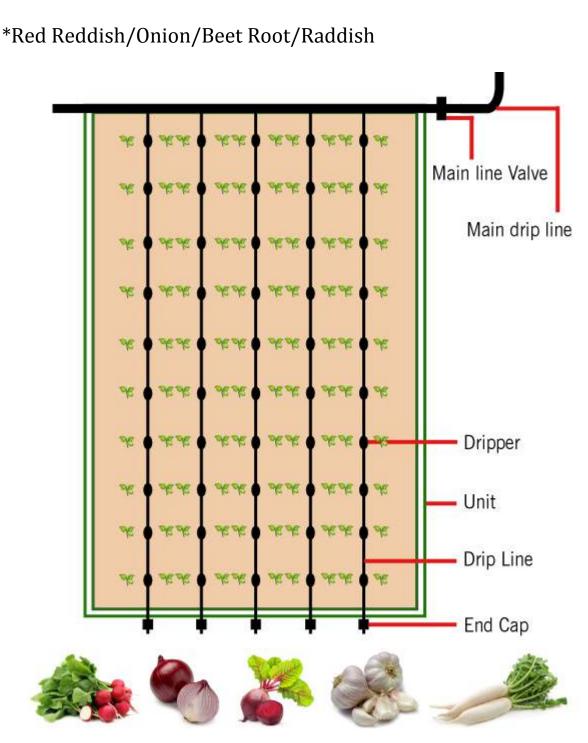
Main line Valve Main drip line Dripper Unit Drip Line End Cap

*Methi/Spinach/Coriander

Methi / Spinach / Coriander - Saplings / Seeds in lines

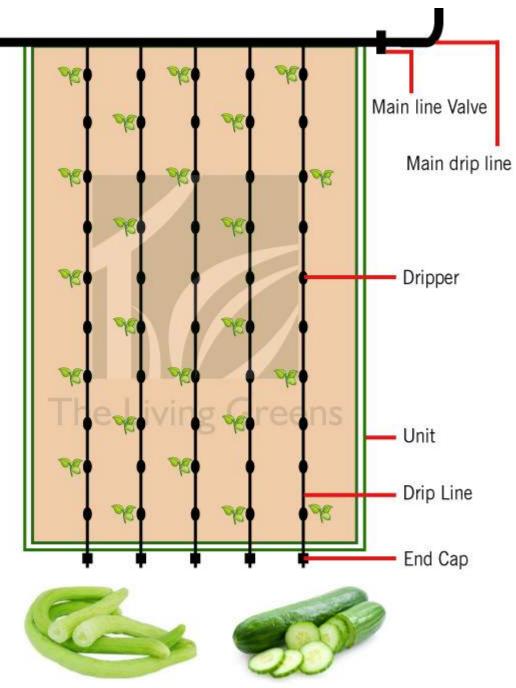


Brinjal / Bitter Gourd / Muskmelon - 16 Saplings / Seeds each

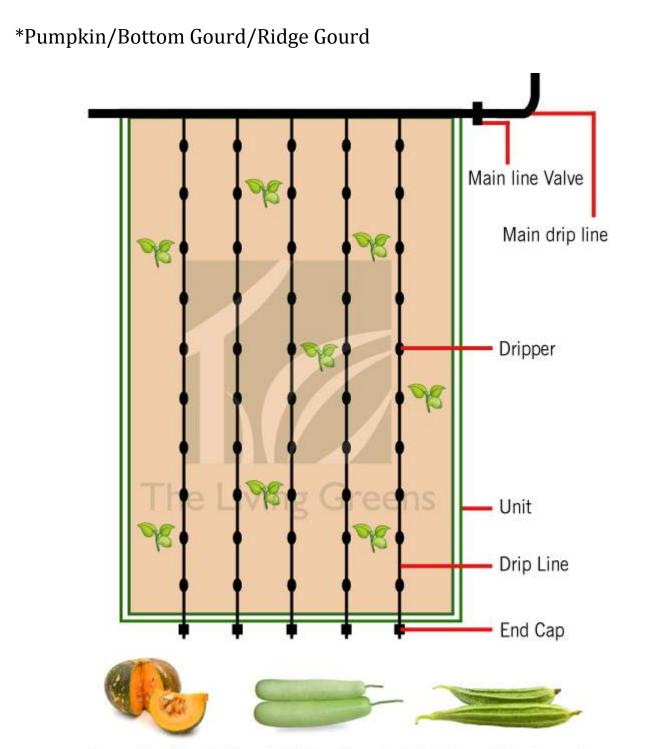


Red Raddish / Onion / Beet root / Garlic / Raddish - 100 Saplings / Seeds each Note:- Seeds / Saplings should be 4 inches away from the dripper

*Kakdi/Cucumber



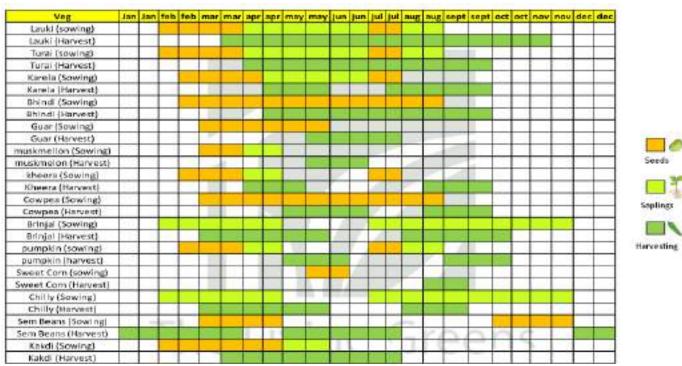
Kakdi / Cucumber - 24 Saplings / Seeds each



Pumpkin / Bottle Gourd / Ridge Gourd - 8 Saplings / Seeds each

Crop Sowing/Harvesting Calender:

Summer sowing/Harvesting Calender



Winter Sowing/Harvesting Calender

Veg	Jan	Jan	feb	feb	mar	mar	apr	apr	may	may	jun	jun	jul	jul	aug	aug	sept	sept	oct	oct	nov	nov	dec	dec	
Cabbage (sowing)																									
Cabbage (harvest)									r																
Cauliflower (sowing)																									
Cauliflower (harvest)																									
knol khol (sowing)							V																		
knol khol (harvest)																									
broccoli (sowing)																									
broccoli (harvest)																									
tomato (sowing)																									
tomato (harvest)																									
cherry tomato (sowing)															_										
cherry tomato (harvest)																									
capsicum (sowing)																-									Seeds
capsicum (harvest)																									Seeus
radish (sowing)																									
radish (harvest)																									9
red radish (sowing)																									- · · · · · · · · · · · · · · · · · · ·
red radish (harvest)								1			V_{-}														Saplings
beet root (sowing)								/																	
beet root (harvest)																									
Potato (sowing)																									
Potato (harvest)										1 1					· .										Harvesting
palak (sowing)																									_
palak (harvest)																									
dhania (sowing)								l. –						1											
dhania (harvest)								1	/																
methi (sowing)																									
methi (harvest)																									
lettuce (sowing)						0		0				1													
lettuce (harvest)																1			C						
strowberry (sowing)							1								<u> </u>										
strowberry (harvest)							× .			-			1		-	-			-						
red cabbage(sowing)										-															
red cabbage(harvest)																									

SUMMARY OF THE PROPOSAL

NAME OF THE FIRM	:	XXXX
NAME OF PROMOTER		XXXX
CONSTITUTION	:	XXXX
ADDRESS	:	XXXX
LINE OF ACTIVITY	:	Portable Oragnic Rooftop Farming System
FACILITY REQUIRED	:	Working Capital Limit of Rs. 10.00 Lacs

FINANCIAL INDICATORS

PARTICULARS	Y1	Y2	¥3	¥4	¥5
TURNOVER	27.00	54.00	59.40	65.34	79.06
GROSS PROFIT	6.45	13.84	15.20	16.70	20.10
G.P. RATIO	23.9%	25.6%	25.6%	25.6%	25.4%
NET PROFIT	2.48	6.78	7.60	8.49	10.47
PAT/SALES RATIO	9.2%	12.6%	12.8%	13.0%	13.2%
CURRENT RATIO	1.37	1.69	2.02	2.31	2.57
TOTAL NET WORTH	5.98	10.76	15.36	19.85	24.23
TOTAL OUTSIDE LIABILITIES	12.30	13.95	14.10	14.55	15.01
TOL/TNW	2.06	1.30	0.92	0.73	0.62

PROJECTED BALANCE SHEET

PARTICULARS	Y1	Y2	¥3	Y4	¥5	Y6
	Proj	Proj	Proj	Proj	Proj	Proj
SOURCES OF FUND						
Capital	_	5.98	10.76	15.36	19.85	24.23
Add : Addition	5.00	-	-	-	19.05	-
Add : Net Profit	2.48	- 6.78	- 7.60	- 8.49	9.39	- 10.4
	7.48	12.76	18.36	23.85	29.23	34.70
Less : Drawings	1.50	2.00	3.00	4.00	5.00	6.00
2005 - Drawings	5.98	10.76	15.36	19.85	24.23	28.70
Working Capital Loan	10.00	10.00	10.00	10.00	10.00	10.00
Sundry Creditors	1.80	3.40	3.49	3.89	4.28	4.70
Expenses Payable	0.50	0.55	0.61	0.67	0.73	0.81
TOTAL :	18.27	24.71	29.45	34.40	39.24	44.2
APPLICATION OF FUND						
Gross Fixed Assets	1.50	1.50	1.50	1.50	1.50	1.50
Less: Accumulated Depreciation	0.11	0.32	0.50	0.65	0.78	0.88
Net Fixed Assets	1.39	1.18	1.00	0.85	0.72	0.62
Sundry Debtors	2.35	4.92	5.41	5.95	6.54	7.20
Stock (Finished Goods)	3.85	7.29	7.48	8.33	9.16	10.08
Cash and Bank	7.68	8.03	11.93	15.27	18.42	21.49
Advances	3.00	3.30	3.63	3.99	4.39	4.83
TOTAL :	18.27	24.71	29.45	34.40	39.24	44.2

.

PROJECTED PROFITABILITY STATEMENT

PARTICULARS	Y1 Proj	Y2 Proj	Y3 Proj	Y4 Proj	Y5 Proj	Y6 Proj
<u>A) SALES</u>						
Gross Sales	27.00	54.00	59.40	65.34	71.87	79.06
Other income	1.25	5.00	5.50	6.05	6.66	7.32
Total (A)	28.25	59.00	64.90	71.39	78.53	86.38
B) COST OF SALES						
Purchases	25.65	48.60	49.90	55.54	61.09	67.20
Add: Opening Stock	-	3.85	7.29	7.48	8.33	9.16
Less: Closing Stock	3.85	7.29	7.48	8.33	9.16	10.08
Cost of Sales (B)	21.80	45.16	49.70	54.69	60.26	66.29
C) GROSS PROFIT (A-B)	6.45	13.84	15.20	16.70	18.27	20.10
G.P. Ratio	22.82%	23.46%	23.42%	23.39%	23.26%	23.26%
D) Interest on Working Capital	1.10	1.10	1.10	1.10	1.10	1.10
E) Salary	0.50	1.25	1.38	1.51	1.66	1.83
F) Selling & Adm Exp.	2.26	4.50	4.95	5.45	5.99	6.59
G) Depreciation	0.11	0.21	0.18	0.15	0.13	0.11
TOTAL	3.97	7.06	7.60	8.21	8.88	9.63
H NET PROFIT	2.48	6.78	7.60	8.49	9.39	10.47
N.P. Ratio	8.76%	11.50%	11.70%	11.89%	11.95%	12.12%
L: Depreciation Add Back	0.11	0.21	0.18	0.15	0.13	0.11
M: Net Cash Accruals	2.59	6.99	7.77	8.64	9.52	10.58

PROJECTED CASH FLOW STATEMENT

PARTICULARS	Y1 Proj	Y2 Proj	Y3 Proj	Y4 Proj	Y5 Proj	Y6 Proj
SOURCES OF FUND						
Increase in Capital	5.00	-	-	-		-
Net Profit	2.48	6.78	7.60	8.49	9.39	10.47
Depreciation & Exp. W/off	0.11	0.21	0.18	0.15	0.13	0.11
Increase in Working Capital Loan	10.00	-	-	-	-	-
Increase In S. Creditors	1.80	1.61	0.09	0.40	0.39	0.43
Increase in Expenses Payable	0.50	0.05	0.06	0.06	0.07	0.07
TOTAL :	19.88	8.65	7.92	9.10	9.97	11.08
APPLICATION OF FUND						
Increase in Fixed Assets	1.50	-	-	-	-	-
Increase in Stock (Finished Goods)	3.85	3.44	0.19	0.85	0.83	0.92
Increase in Debtors	2.35	2.56	0.49	0.54	0.59	0.65
Increase in Advances	3.00	0.30	0.33	0.36	0.40	0.44
Drawings	1.50	2.00	3.00	4.00	5.00	6.00
TOTAL :	12.20	8.31	4.02	5.75	6.83	8.01
Opening Cash & Bank Balance	-	7.68	8.03	11.93	15.27	18.42
Add : Surplus	7.68	0.34	3.90	3.35	3.14	3.07
Closing Cash & Bank Balance	7.68	8.03	11.93	15.27	18.42	21.49

REVENUE CALCULATION

Cost of 1 Portable Farming unit	15,000.00
No.of Units installed/month	30
Revenue realized per month	450,000.00
Total Annual realization	5,400,000.00

WORKING CAPITAL REQUIREMENT

A) Initial purchase of Stock	=	542,000.00
B) Franchisee Fees	=	200,000.00
B) Pre-operative Expenses	=	100,000.00
C) Marketing Expenses	=	720,000.00
		1,562,000.00
Less: Margin(30%)		468,600.00
Working Capital Requirement		1,093,400.00
Our Demand		1,000,000.00



DISCLAIMER

The views expressed in this Project Report are advisory in nature. SAMADHAN assume no financial liability to anyone using the content for any purpose. All the materials and content contained in Project report is for educational purpose and reflect the views of the industry which are drawn from various research material sources from internet, experts, suppliers and various other sources. The actual cost of the project or industry will have to be taken on case to case basis considering specific requirement of the project, capacity and type of plant and other specific factors/cost directly related to the implementation of project. It is intended for general guidance only and must not be considered a substitute for a competent legal advice provided by a licensed industry professional. SAMADHAN hereby disclaims any and all liability to any party for any direct, indirect, implied, punitive, special, incidental or other consequential damages arising directly or indirectly from any use of the Project Report Content, which is provided as is, and without warranties.