User Manual For CPSMS System

Website: cpsms.nic.in

The Controller General of Accounts Ministry of Finance has developed an online web based application for Public Financial Management System (PFMS) formally known as CPSMS. The objective of the system for monitoring Fund Flow from Govt. of India to beneficial.

Since, the system is integrated with the banking system; live passbook/bank statement can be viewed at any point of time without any additional data entry.

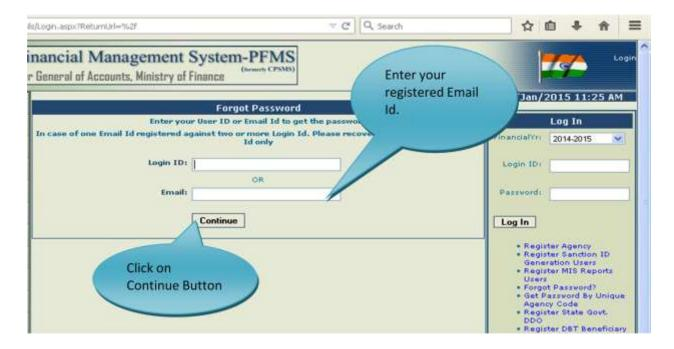
Sr No.	Particulars	Page No.
1.	How to get password if forgotten.	2
2.	How to use CPSMS.	4 - 10
3.	How to print.	11

HOW TO GET PASSWORD IF FORGOTTEN

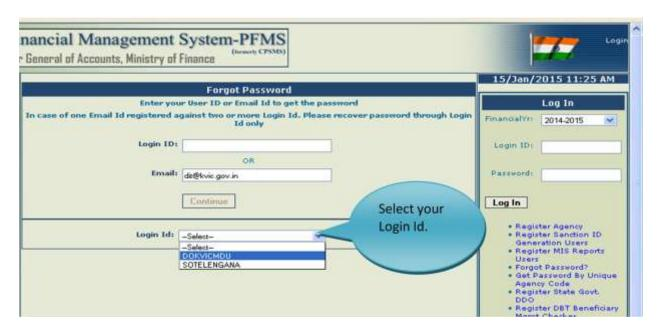
To get a new password, go to CPSMS website: cpsms.nic.in



After clicking on it, the following screen will appear...



The following screen will appear

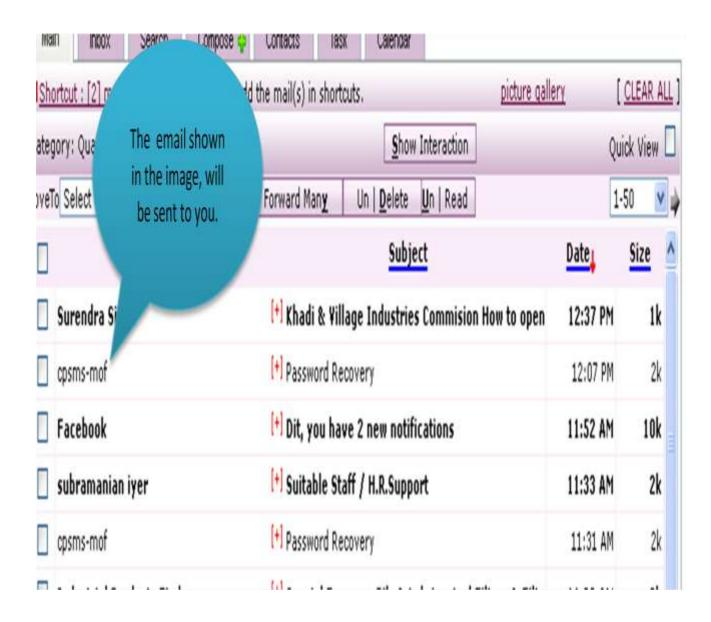


After selecting your Login Id, the following screen will appear.



After clicking on "Send me Email", the email will be sent to your registered email id.

Check your email to get new Login Id and Password.



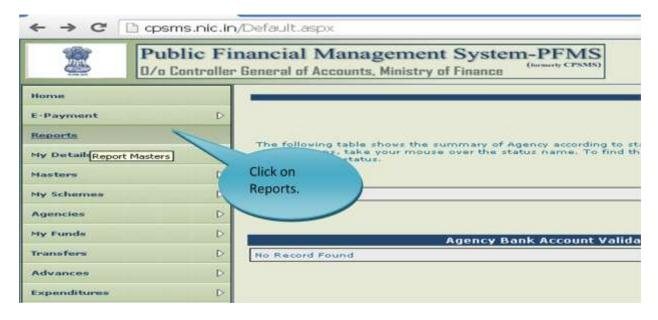
HOW TO USE CPSMS

Go to your registered email id; check the email for your Log in Id and password.



CPSMS User Manual

After Login, the following homepage will display.



After clicking on Reports, the following screen will appear.



- Controller section select "019 -INDUSTRY"
- 2. Scheme Type "Centrally Sponsored Scheme".
- 3. Scheme "PRIME MINISTER EMPLOYMENT GENERATION PROGRAMME (0672)"
- 4. State Select the state about you want to know.
- District select "ALL"

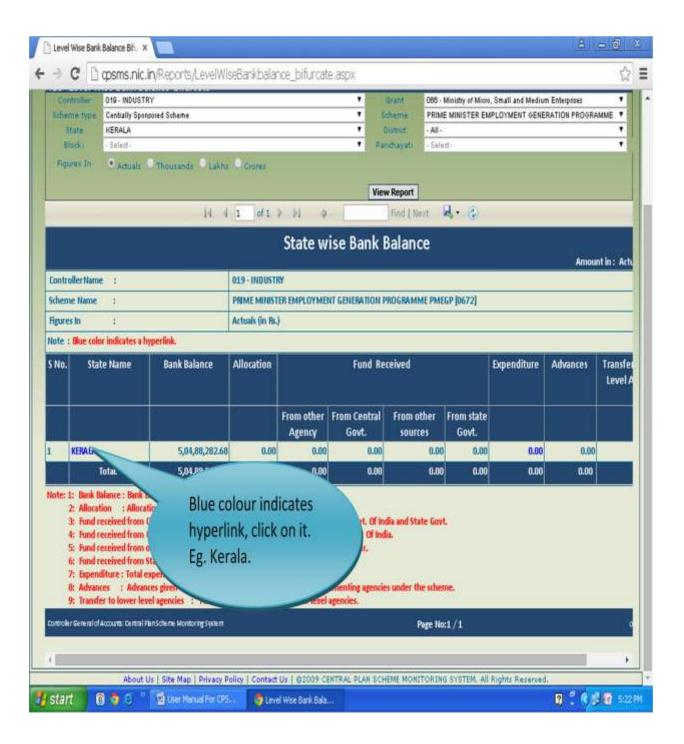


Following Consolidated Level wise Report will display.

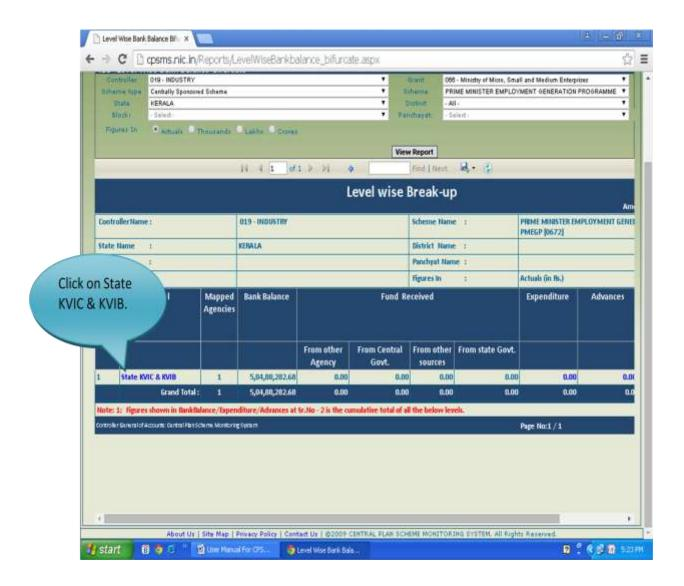
Levels are:

- 1. State wise Consolidated
- 2. KVIC & KVIB Consolidated.
- 3. Bank wise Consolidated
- 4. Bank A/c wise Consolidated
- 5. Bank statement & Passbook.

State Wise Bank Statement Report



Level Wise (state KVIC & KVIB) Bank Statement Report



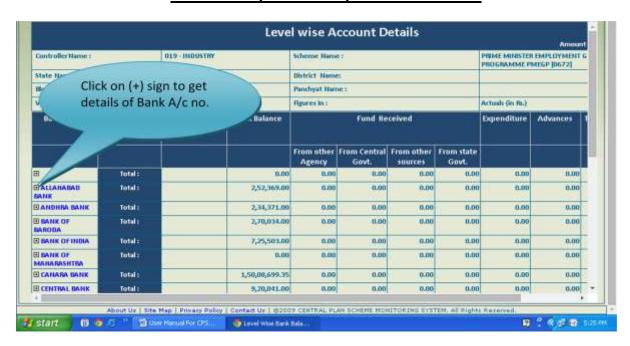
After Clicking on "State KVIC & KVIB", you will get the Bank Balance amount of banks in Blue colour.

Click on the blue colour hyperlink to get details about that amount.

14 4 1 of 1 P Pi Agency wise Expenditure Controller Name: 019 - INDUSTRY PRIME MINISTER EMPLOYMENT GENERA Scheme Name : PROGRAMME PMEGP (0672) KERALA State Hame: District Name: **Hock Name**: Panchyat Name: Village Name : Figures In 1 Actuals (in Rs.) **Fund Received** Agency Name Bank Balance Opening Expenditure Advances Balance From other From Central From other From state Govt. sources KVIC, SO, KERALA 5,04,88,282.60 0.00 0.00 5,04,88,282.68 0.00 0.00 0.00 8.00 Click here to get details about all Banks. + 100 About Us | Site Map | Privacy Policy | Contact Us | @2009 CENTRAL PLAN SCHEME MONSTORING SYSTEM, All Rights Reserved 🔭 start 🔞 🙋 🗧 " 📆 Oser Manuel For CPS... 🐧 Level Wise Bank Bala.. ₩ . C # # 5:20 PM

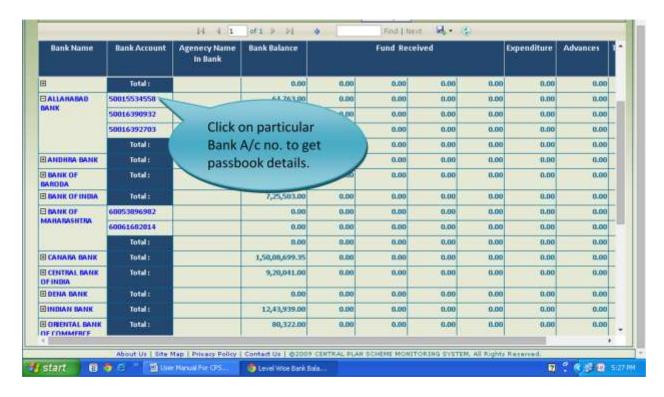
Agency Wise Expenditure

Level Wise (Bank Wise) accounts Details

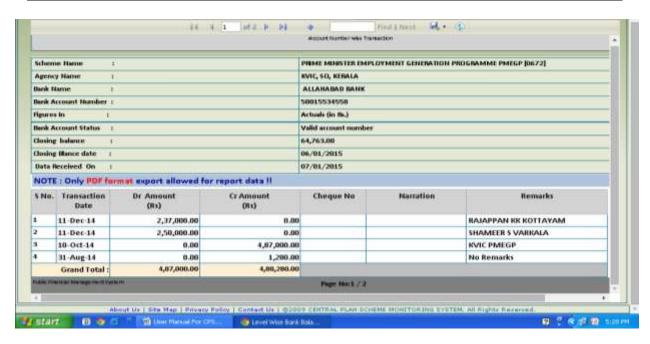


Note: (+) sign without Bank name (showing at top) are invalid Account numbers, so please verify the same from passbook and intimate to Directorate of Information Technology (DIT) for necessary corrections.

Clicking on (+) sign, bank account numbers will be display as shown below.

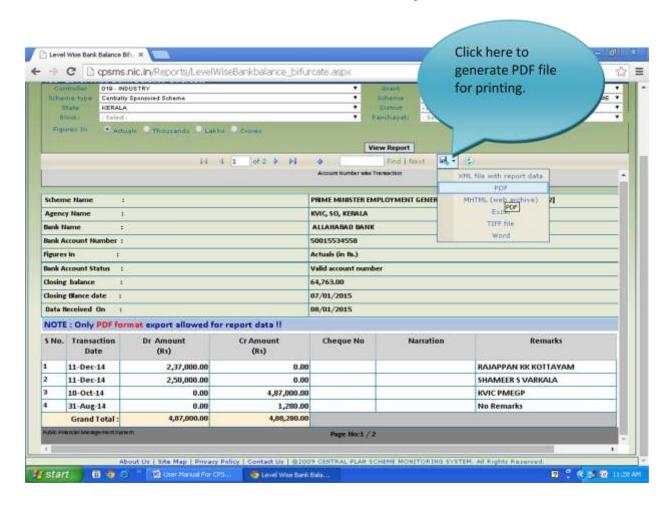


Bank Statement/Passbook details shown in the given below image:



HOW TO PRINT

To print the details, click on the sign shown on the right hand side of the screen, and select option.



For technical support, contact:

<u>Directorate of Information Technology,</u>
<u>Khadi and Village Industries Commission</u>
3, Irla road, Vile Parle (W), Mumbai-400056

Email Id: pmegpetracking@kvic.gov.in

Phone no: 022-02671 2087